dvanced



StreetMaster S - LED Street/Area Luminaire

Rev. Date: December 17th 2024

Product Description

 $The \ Street Master \ Series \ is \ designed \ following \ principles \ of \ unparalleled \ energy \ efficiency,$ environmental sustainability, innovative modular design, extended service life and rapid installation. This series represents the optimal lighting solution for any context, offering a modular system that includes two product sizes, a wide range of optics, options for dimming autonomous luminous flux and Zhaga connectivity.

The innovative adjustable joint allows mounting on 60mm outer diameter poles or stands, with an adjustability of 5° increments. Tilt adjustment is easy, made from the outside without the need to open the cover. Due to its high efficacy, the StreetMaster Series is designed to replace even first-generation LED lighting fixtures, ensuring a quick return on investment.

The design also reflects the 'less is more' philosophy, emphasizing simplicity and effectiveness.

Applications: Urban and suburban roads, walkways, and parking lots.

Performance Summary

Efficacy: up to 180lm/W

Initial Color Consistency: 4 Step SDCM

System Lumen Output: Up to 10000 lm

Limited Warranty: 5 years on luminaire*

*Extended warranty (up to 10 years) available on approved projects. Contact ADLT for further information.



Ordering information

Eg: SPSA-2-K10-B-60-407-^-A-S-FX-S-S-00

SPSA	- 2	- K10	- B	- 60	- 407	_ ^	- A	- S	- FX	- S	- S	- 00
Product	Mounting	Optic	Light engine	Lumen output	ССТ	Insulation Class	Voltage	Finish	Option	Variant	Protection	Cable Length
SPSA StreetMaster Small SUSA StreetMaster Small LCu	- 2 Horiz/vert tenon 60/42mm OD 3 Vert tenon 76mm OD 4 Extended tilt range 60/42mm OD 5 Extended tilt range 76mm OD	- K07 NanoComfort Narrow Street K08 NanoComfort Narrow Street K09 NanoComfort Medium Street K10 NanoComfort Medium Street K11 NanoComfort Medium Street K12 NanoComfort Medium Street K12 NanoComfort Medium Street L12 NanoComfort Broad Street 100 Medium Street 125 Broad Street 150 Wide Street 200 Extra Wide Street P05 Pedestrian Narrow P25 Pedestrian Extra Wide	- A Up to 4200lm B Up to 7000lm C Up to 10000lm	- 10 - 1000lm 20 - 2000lm 30 - 3000lm 36 - 3600lm 42 - 4200lm 55 - 5500lm 65 - 6500lm 70 - 7000lm 80 - 8000lm 90 - 9000lm 100 - 10000lm	- 227 2200K CRI70 277 2700K CRI70 307 3000K CRI70 407 4000K CRI70	- + Class I	- A 220-240V	- S Silver	- FX Fixed Output M1 Virtual Midnight 1 M2 Virtual Midnight 2	- S No socket/ No sensor Z Zhaga D4i socket N Nema socket	- S By Driver SF* Standard +Fuse U 10 kV UF* 10 kV +Fuse	- OO No cable A1 Exit cable 1 m

*Fuseholder with 5x20 8A rit. fuse on the input (line only)

Standard cable cross-section 1mm². Other cross-sections available on request.

ADAPTER	
KIT-SPS-AP76-V0	Fitter kit to mount to 76mm tenon

LIGHT SHIELDS				
SPS-BLSB	Front shield			
SPS-BLSB	Right shield			
SPS-BLSB	Left shield			
SPS-BLSB	Back shield			





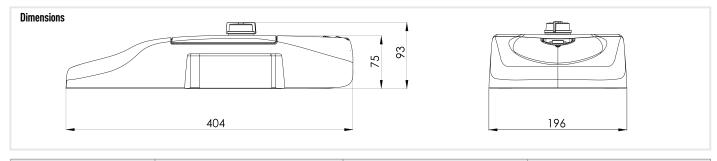


Advanced LISHTING TECHNOLOGIES



StreetMaster S - LED Street/Area Luminaire

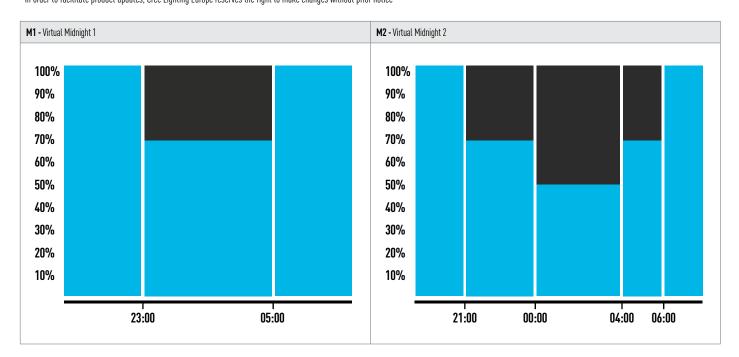
Rev. Date: December 17th 2024



Light engine	System Lumen Output (lm)	Power (W)	Efficacy (lm/W)
4	1018	7,1	143
	2030	13,5	150
	3000	18,7	160
	3633	21,9	166
	4224	24,9	170
	5053	30,4	166
	5541	33,1	167
В	6029	35,7	169
	6517	38,3	170
	7005	41,0	171
С	7981	48,8	164
	9039	55,1	164
	10015	60,9	164

Note1: Data above for 4000K CRI70. Conversion factor for 3000K CRI70 = 0.95 | 2700K CRI70 = 0.91 | 2200K CRI70 = 0.79

Note²: lux and power data are typical values at 25°C ambient temperature. These values are subject to a tolerance of \pm 7%. In order to facilitate product updates, Cree Lighting Europe reserves the right to make changes without prior notice



Virtual Midnight

This independent stand-alone system requires no additional wiring; it is integrated into the luminaire and requires no intervention from the installer. A system that is reliable and easy to set, as the adjustment follows pre-defined steps. Virtual Midnight offers excellent results in terms of savings: the device updates automatically according to the system's switch-on and switch-off times. Most energy saving regulations - GPP and the like - require maximum light output during the first and last hours of operation, which are generally the busiest, and a reduction of at least 30% during the central hours of the night. Through a self-learning process, the microprocessor determines the central point - the so-called virtual midnight - between the time the system is switched on (sunset) and the time it is switched off (dawn). The process is carried out over three consecutive days with regular on/off cycles. Virtual midnight is the reference point for switching the setback intervals according to the desired profile.







Advanced CREE & LIGHTING

StreetMaster S - LED Street/Area Luminaire

Rev. Date: December 17th 2024

FEATURES

- · Available with NanoComfort® precision optical system
- · System lumen output up to 10000lm
- Zhaga Book 15 compliant LED module efficiency (excluding optical system): ≥220 lm/W
- Luminaire efficiency (including optical losses): up to 180 lm/W
- · CCT: 4000K Ra70, 3000K Ra70, 2700K Ra70, 2200K Ra70
- · CRI Standard min. 70
- Initial Chromatic Selection: ≤ 4-Step MacAdam ellipse or Δu'v' ≤ 0.003 (LM80:08)
- Luminous flux maintenance factor: L90B10 >100,000 hours Ta=25°C
- Optical compartment and wiring compartment ingress protection: IP66 (IEC 60529)
- Optical compartment and wiring compartment impact resistance: IK10 (EN 62262)
- Overvoltage protection: up to 10kV CM/DM according to EN 61000-4-5 and EN 61547
- · Driver equipped with over-temperature protection for optimal performance and safety
- Power factor: up to 0.98 at full load
- Operating temperature: -40°C up to +50°C
- · Control options: Virtual Midnight, D4i
- Available with fuse, 20mm Zhaga Book 18 connector and NEMA socket
- Backlight control accessory available on request for selected lenses
- · Front, side & rear light shield accessories available
- SPD with LED fault indicator (Standard in class I, available on request in class II)
- · Weight: 3.2 kg
- Lateral windage area: 0.03 m², maximum windage area: 0.07 m²

CONSTRUCTION AND MATERIALS

- Die-cast aluminum body EN 47100 (copper content <0.7%). Aluminum alloy EN AB 44300 (copper content <0.1%) available as an option.
- Power supply compartment accessible without the use of tools
- · Ultra-clear 4mm tempered glass with anti-reflective coating
- Replaceable PMMA lenses
- Replaceable LED board equipped with ESD protection
- · Cable type H05RN-F (Cable length up to 15m)
- · Easy installation: wiring compartment accessible without tools, no need to open it for installation if the fixture is configured with protruding cable
- Convenience in routine and extraordinary maintenance: accessible power supply compartment; lenses and LEDs easily removable and replaceable using a single tool
- Luminaire assembled without the use of adhesives, fully demountable and recyclable
- Fixed mounting on 42/60/76mm diameter vertical poles or stands and adjustable mounting in 5° increments (from 0° to -15°) on 42/60mm horizontal tenons. Accessory available to extend the tilt range to -20°/+20°.

WARRANTY AND CERTIFICATIONS

- Warranty: 5 years / 10 years on request*
- CE / CB / RoHS / ENEC / ENEC+
- Compliant to: EN 60598-1, EN 60598-2-3
- · TM66 rated with an excellent circularity
- Meets CAM requirements
- Exempt risk class (EN 62471)
- Compliant with vibration test in accordance with IEC 60068-2-6 severity levels
- Lead-free powder coatings with excellent exterior durability, conforms to the requirements:
 - Adhesion test compliant with ISO 2409
 - Salt spray test NSS compliant with ISO 9227
 - Accelerated Weathering test UV compliant with ISO 16474-3 (ex ISO 11507)
 - Constant humidity test compliant with ISO 6270-1



^{*}Extended warranty (up to 10 years) available on approved projects. Contact ADLT for further information.

Advanced LISHTING TECHNOLOGIES



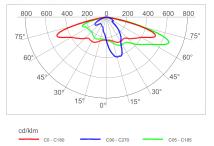
StreetMaster S - LED Street/Area Luminaire

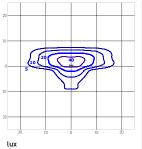
Rev. Date: December 17th 2024

Photometry

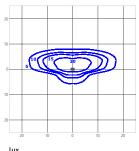
All published luminaire photometric testing performed by an external certified ISO 17025 laboratory. To obtain an IES file specific to your project consult: www.creelighting-europe.com

K07 - Narrow Street









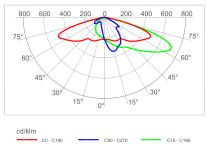
Luminous Intensity Class G*3 Glare Index D6

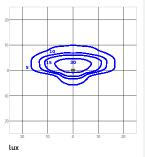
SPSA-2-K07-C-80-407 Mounting Height: 6m

Luminous Intensity Class G*3 Glare Index D5

SPSA-2-K08-C-80-407 Mounting Height: 6m

K09 - Medium Street





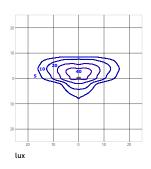
K10 - Medium Street

800 600 400 200 0 200 400 600 800

75° 60° 45° 30° 15° 0° 15° 0° 60°

cd/klm

00-0180 00-0270 020-0200



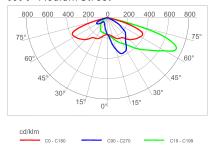
Luminous Intensity Class G*3 Glare Index D5

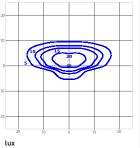
SPSA-2-K09-C-80-407 **Mounting Height:** 6m

Luminous Intensity Class G*3 Glare Index D5

SPSA-2-K10-C-80-407 Mounting Height: 6m

K11- Medium Street

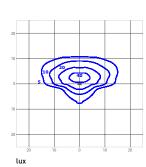




K12 - Broad Street

600 500 400 300 200 0 200 300 400 500 600

75°
60°
45°
30°
15°
0°
15°
30°
15°



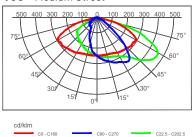
Luminous Intensity Class G*3 Glare Index D5

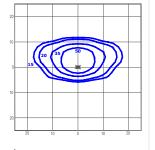
SPSA-2-K11-C-80-407 Mounting Height: 6m

Luminous Intensity Class G*3 Glare Index D5

SPSA-2-K12-C-80-407 Mounting Height: 6m

100 - Medium Street





125 - Broad Street

500 400 300 200 100 100 200 300 400 500
755 60 405 300 405 45°

60 405 300 405 60°

60 60°

60 60°

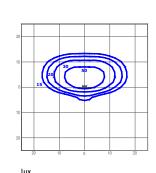
60 60°

60 60°

60 60°

60 60°

60 60°



Luminous Intensity Class G*4 Glare Index D5

SPSA-2-100-C-80-407 Mounting Height: 6m

Luminous Intensity Class G*4 Glare Index D6

SPSA-2-125-C-80-407 **Mounting Height:** 6m







Advanced



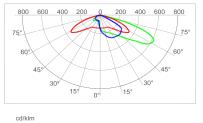
StreetMaster S - LED Street/Area Luminaire

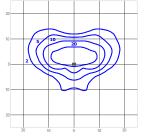
Rev. Date: December 17th 2024

Photometry

All published luminaire photometric testing performed by an external certified ISO 17025 laboratory. To obtain an IES file specific to your project consult: www.creelighting-europe.com

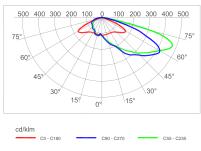
150 - Wide Street

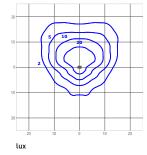




SPSA-2-150-C-80-407 Mounting Height: 6m

200 - Extra Wide Street



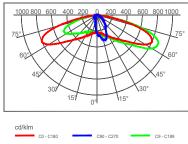


Luminous Intensity Class G*3 Glare Index D5

SPSA-2-200-C-80-407 **Mounting Height:** 6m

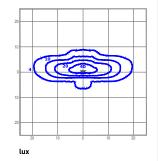
Luminous Intensity Class G*3 Glare Index D5

P05 - Pedestrian Narrow



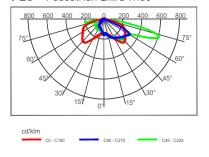


Glare Index D4

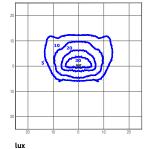


SPSA-2-P05-C-80-407 Mounting Height: 6m

P25 - Pedestrian Extra Wide



Luminous Intensity Class G*O Glare Index D4



SPSA-2-P25-C-80-407 Mounting Height: 6m

© 2024 Cree Lighting Europe S.p.A. . All rights reserved. For informational purposes only. Content is subject to change. Patent www.creelighting.com/patents.Cree® and the Cree logo are registered trademarks and the Cree SmartCast Technology Logo is a trademark of Cree, Inc.





